# Automation technology - sensors and actuators



Product description M12-A female cable connector, Contacts: 4, unshielded, moulded cable, IP69K, UL, PVC grey, 4 x 0.34 mm², 5 m


Area M12-A series 763
Part no. 77 3430 0000 20004-0500


# Illustration

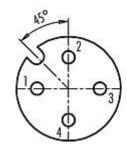
# **Scale drawing**

# **Contact arrangement (Plug-in side)**









brown
white
blue
black

# **Technical data**

# **General features**

Part no.	77 3430 0000 20004-0500 Alternative part no.: 79 3430 17 04
Notice	Please note that, due to the change from the old to the new order number, there may be deviations in the technical specifications. For questions about product details, please use the 'Contact Customer Service' form on the right.
Connector design	female cable connector
Cable length	5 m
Version	female straight
Connector locking system	screw
Termination	moulded cable
Degree of protection	IP69K
Cross-sectional area	0.34 mm² / AWG 22
Temperature range from/to	-25 °C / 90 °C
Mechanical operation	> 100 Mating cycles
Weight (g)	64.00
Customs tariff number	85444290

#### **Electrical parameters**

Rated voltage	250 V
Rated impulse voltage	2500 V
Rated current (40 °C)	4,0 A
Insulation resistance	$\geq 10^{10} \Omega$
Pollution degree	3
Overvoltage category	II





Product description M12-A female cable connector, Contacts: 4, unshielded, moulded cable, IP69K, UL, PVC grey, 4 x 0.34 mm², 5 m

Area M12-A series 763 Part no. 77 3430 0000 20004-0500

Insulating material group	II
EMC compliance	unshielded

#### Material

Housing material	PUR
Contact body material	PUR
Contact material	CuSn (bronze)
Contact plating	Au (gold)
Locking material	Zinc die-cast nickel-plated
REACH SVHC	None (No pollutants)
SCIP number	SCIP-number not available

#### Authorization/approvals

#### Classifications

eCl@ss 11.1	27-06-03-11
ETIM 7.0	EC001855

# **Declarations of conformity**

Low Voltage Directive	2014/35/EU (EN 60529:1991;EN 60204-1:2018)
RoHS Directive	2011/65/EU (EN 50581:2012)

# Cable data - Structure of the cable

Cable diameter	4.8 mm
Cross section	4 x 0.34 mm <sup>2</sup>
Sheath material	PVC
Single-lead insulation	PVC
Single-lead structure	42 x 0.10 mm
Cable color	grey

# Cable data - Electrical properties

# Cable data - Mechanical properties

Bending radius, fixed cable	≥5 x Ø
Bending radius, moving cable	≥ 10 x Ø
Bending cycles	>2 million





Product description M12-A female cable connector, Contacts: 4, unshielded, moulded cable, IP69K, UL, PVC grey, 4 x 0.34 mm², 5 m

Area M12-A series 763
Part no. 77 3430 0000 20004-0500

Permitted acceleration	max. $5 \text{ m/s}^2 + 1 \text{ m/s}^2$
Travel distance, horizontal	5 m/s <sup>2</sup> -> 5 m
Travel distance, vertical	5 m/s <sup>2</sup> -> 2 m
Travel speed	≤ 200 m/min (5 m horizontal distance)

# Cable data - Thermal properties

Temperature range cable in move from/to	-5 °C / 105 °C
Temperature range cable fixed from/to	-40 °C / 105 °C

#### Cable data - Other features





Product description M12-A female cable connector, Contacts: 4, unshielded, moulded cable, IP69K, UL, PVC grey, 4 x 0.34 mm², 5 m

Area M12-A series 763
Part no. 77 3430 0000 20004-0500

### **Security notices**

The connector must not be plugged or unplugged under load. Non-observance and improper use can result in personal injury.

The connectors have been developed for applications in plant engineering, control and electrical equipment construction. The user is responsible for checking whether the connectors can also be used in other areas of application.

The user must take suitable safety precautions to ensure that the connector cannot be accidentally disconnected.

Plug connectors with enclosure protection IP 67 and IP 68 are not suitable for use under water. For further information on the IP protection classes, please refer to the "Technical Information" download centre.

To lock the cable connector with the device connector, the threaded ring is tightened "hand-tight" (approx. 60 cNm).