Product data sheet Subminiature connectors



Product description

M9 IP67 male cable connector, Contacts: 2, 3.5 - 5.0 mm, unshielded, solder, IP67

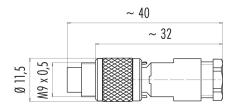
Area Part no. M9 IP67 series 712 99 0401 00 02

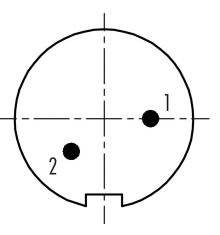
Illustration

Scale drawing

Contact arrangement (Plug-in side)







You can find the component part drawing on the next page.

Technical data

General features

Part no.	99 0401 00 02
Connector design	male cable connector
Version	male straight
Connector locking system	screw
Termination	solder
Degree of protection	IP67
Cross-sectional area	max. 0.25 mm² / AWG 24
Cable outlet	3.5 - 5.0 mm
Temperature range from/to	-40 °C / 85 °C
Mechanical operation	> 500 Mating cycles
Weight (g)	6.35
Customs tariff number	85369010

Electrical parameters

Rated voltage	125 V
Rated impulse voltage	1500 V
Rated current (40 °C)	4,0 A
Insulation resistance	$\geq 10^{10} \Omega$
Pollution degree	1
Overvoltage category	II
Insulating material group	Ш

Product data sheet Subminiature connectors



Product description

M9 IP67 male cable connector, Contacts: 2, 3.5 - 5.0 mm, unshielded, solder, IP67

Area Part no. M9 IP67 series 712 99 0401 00 02

EMC compliance

unshielded

Material

Housing material	PA/CuZn (Nickel-plated brass)
Contact body material	PBT (UL94 V-0)
Contact material	CuZn (brass)
Contact plating	Au (gold)
Locking material	CuZn (Brass nickel plated)
REACH SVHC	CAS 7439-92-1 (Lead)
SCIP number	70425860-18ed-4dc0-b2e4-352fde608f5c

Classifications

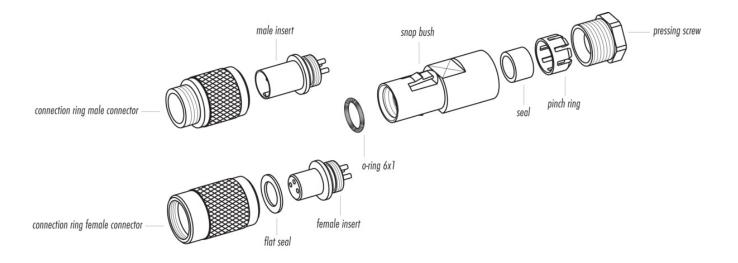
eCl@ss 11.1	27-44-01-02
ETIM 7.0	EC002635

Declarations of conformity

Low Voltage Directive

2014/35/EU (EN 60204-1:2018;EN 60529:1991)

Component part drawing



Product data sheet Subminiature connectors



Product description

M9 IP67 male cable connector, Contacts: 2, 3.5 - 5.0 mm, unshielded, solder, IP67

Area Part no. M9 IP67 series 712 99 0401 00 02

Security notices

The connector must not be plugged or unplugged under load. Non-observance and improper use can result in personal injury.

The connectors have been developed for applications in plant engineering, control and electrical equipment construction. The user is responsible for checking whether the connectors can also be used in other areas of application.

Connectors which are used in circuits with voltages dangerous to the touch may only be installed and used by, or under the supervision of, persons with electrical engineering training, taking into account the applicable regulations and standards.

Plug connectors with enclosure protection IP 67 and IP 68 are not suitable for use under water. When used outdoors, the plug connectors must be protected separately against corrosion. For further information on the IP protection classes, please refer to the "Technical Information" download centre.

To lock the cable connector with the device connector, the threaded ring is tightened "hand-tight" (approx. 50 cNm).